

# European Maritime Safety Agency

Lisbon, 12 March 2009 Ref: C.2.2/Statistics/Feb09

# SafeSeaNet monthly report

# February 2009

### 1 - Background Information

The purpose of the monthly report is to present the latest specific measurable elements and figures, thereby providing a picture of the current status of SafeSeaNet. It is a global overview of the status of the system, and is complemented by more detailed Member State reports which are also sent to each country individually on a bi-annual basis. The report is made available to EMSA, the Commission and the Member States for their further analysis. It provides statistical information on both the quantity and quality of data exchanged, and the main objective is to inform MSs of areas where performance should be improved.

The monthly reporting sequence will be terminated in March. Instead, a quarterly report (first issue on 1<sup>st</sup> of July 2009) will be sent to SSN users, and this will mainly address data quality issues.

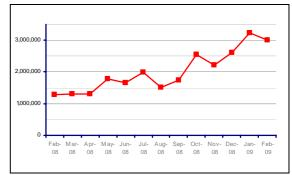
#### 2 - Type of Information

#### 2.1 – SSN Notifications

Table 1 shows the type and number of notifications sent to SSN in February 2009 by reporting country, and also shows the type of interface used for providing the data (Web-based or automatic XML-based). Fig. 1 shows the evolution in the number of notifications sent in the last year.

COUNTRY	INTERFACE	SHIP PORT		HAZMAT	ALERT	TOTAL
Belgium	XML	133,876	7 ,290	2,600	3	143,769
Bulgaria	Web		239	7		246
Cyprus	XML	771,182	207	97		771,486
Denmark	XML	214,199	2,827	230		217,256
Finland	XML	14,616	3,371	471		18,458
France	XML	12,115	3,360	597	67	16,139
Germany	XML	127,111	8,575	1,775		137,461
Iceland	XML	36,515	48 2			36,565
Ireland	XML	57,076	326	240		57,642
Italy	Web				4	4
пату	XML	148,151	6,125	1,321	2	155,599
Latvia	XML	87,480	686	10	15	88,191
Lithuania	Web	0	8	8		16
Liuiuama	XML	9,055	1,443	222		10,720
Malta	XML	32,025	127	460		32,612
Netherlands	Web		425	189	2	616
neulenanus	XML	262,407	9,591	1,467		273,465
Norway	XML	324,307	5,096	980		330,383
Poland	XML	110,829	1,733	591		113,153
Portugal	Web		53	5		58
Fortugai	XML		1,144	188		1,332
Romania	XML	20,761	416	125	1	21,303
Slovenia	XML	156	148	30		334
Spain	XML	7,390	7,887	1,006	,006 16,2	
Sweden	XML 9,460 11,392 60		605		21,457	
United Kingdom	XML	527,723	16,722	1,412	27	545,884
TOTAL		2,906,434	89,239	14,638	121	3,010,432

Table 1 - SSN Notifications (Feb.2009)



#### Fig. 1 - EU SSN Notifications (Feb.08-Feb.09)

**EMSA comment** – The number of notifications received by SSN remained above 3 million after reaching this level in January. MSs are using the Web less and less for providing information. EMSA strongly encourages MSs to provide data by automatic means, as the Web-based option will be phased-out by 2010. Spain began sending Ship (MRS) notifications in February.

### 2.2 – SSN Requests

Table 2 shows the type and number of requests made to SSN in February 2009 by reporting country, with the type of interface also identified. Fig. 2 illustrates the monthly evolution in the number of requests made during 2008.

COUNTRY	INTERFACE	SHIP	PORT	HAZMAT	ALERT	TOTAL
	Web	13		7	8	28
Belgium	XML	659				659
Denmark	XML		4	8	10	22
Finland	Web	8		15	4	27
Finland	XML		8974			8,974
France	Web				6	6
France	XML	14	3	2	3	22
Germany	Web	8		2	24	34
Greece	Web			4		4
Ireland	Web				2	2
Italu	Web	17		10	67	94
Italy	XML	4	7	11		22
Latvia	Web				7	7
Latvia	XML	3	3	3	1	10
Lithuania	Web	2				2
Malta	Web	11		7	19	37
Netherlands	Web	23		2	34	59
Norway	Web	9		3	2	14
Norway	XML		39	51,710		51,749
Poland	Web	9		7	17	33
rolana	XML	13	9	4		26
Romania	Web	3		2		5
	XML	38	5	6308	31373	37,724
Slovenia	XML	4		4		8
Spain	Web	2			11	13
Sweden	Web	1		1	17	19
United	Web	5		4	42	51
Kingdom	XML		18	11	20	49
European						
Commission	Web	267		161	103	531
TOTAL		1,113	9,062	58,286	31,770	100,231

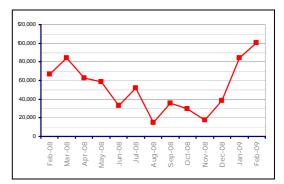


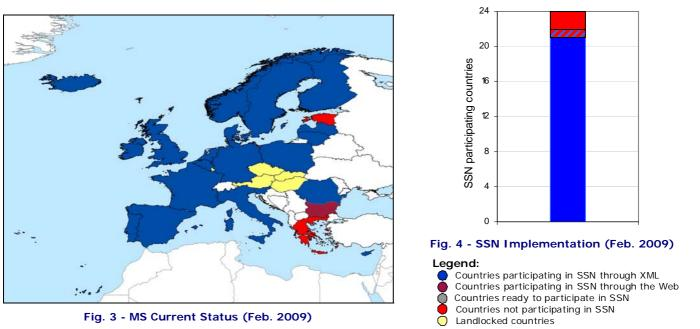
Fig. 2 - SSN Requests (Feb.08-Feb.09)

**EMSA comment** – For the first time, the requests made to SSN exceeded one hundred thousand in a single month. 95% of requests were made via XML by Finland, Norway, and Romania. In general, all MSs are querying SSN, although not yet on a daily basis. EMSA is confident that this situation will improve, and that MSs will begin to use SSN more frequently as a reliable system for monitoring and exchanging maritime data, after STIRES becomes available in July.

Table 2 - SSN Requests (Feb.2009)

# 3 - Member States Status

# 3.1 – SSN Participating Countries



EMSA comment – There were no changes in the status of participating countries during February.

# 3.2 – Status of Implementation per Type of Notification

Table 3 summarises the current status of MS notifications using XML and provides information on planning related to production and commissioning activities.

COUNTRY		Notifications				Data Davia ta diferi Tanta an Devidentian	
		Port	Port Hazmat Ship Alert		Alert	Date Projected for Tests or Production	
AT	Austria	no	no	no	no	Pending the creation of the NCA profile	
BE	Belgium	yes	yes	yes	yes		
BU	Bulgaria (*)	yes (*)	yes (*)	no	no	Test: Beginning 2009	
CZ	Czech Republic	yes (*)	yes (*)	yes (*)	yes (*)	Created NCA. Able to request data through the Web	
CY	Cyprus	yes	yes	yes	ready		
DK	Denmark	yes	yes	yes	ready		
EE	Estonia	no	no	no	no	Test: Currently testing in the training environment and plan to perform the commissioning tests afterwards	
FI	Finland	yes	yes	yes	yes		
FR	France	yes	yes	yes	yes		
DE	Germany	yes	yes	yes	no		
GR	Greece	no	no	no	no	Commissioning tests ongoing	
HU	Hungary	no	no	no	no	Pending the creation of the NCA profile	
IC	Iceland	yes	yes	yes	yes		
IE	Ireland	yes	yes	yes	yes		
IT	Italy	yes	yes	yes	yes		
LV	Latvia	yes	yes	yes	yes		
LT	Lithuania	yes	yes	yes	no		
LX	Luxemburg	no	no	no	no	Pending the creation of the NCA profile	
MT	Malta	yes	yes	yes	yes (*)		
NL	Netherlands	yes	yes	yes	yes (*)		
NO	Norway	yes	yes	yes	ready		
PL	Poland	yes	yes	yes	yes(*)		
PT	Portugal	yes	yes	no	no	Production: Beginning 2009 for Alert and Ship notifications	
RO	Romania	yes	yes	yes	yes		
SL.	Slovak Republic	yes (*)	yes (*)	yes (*)	yes (*)	Created NCA. Able to request data through the Web	
SI	Slovenia	yes	yes	yes	yes (*)		
ES	Spain	yes	yes	yes	ready		
SE	Sweden	yes	yes	yes	no		
GB	United Kingdom	yes	yes	yes	yes		

#### Notes:

Updated: February 2009

Yes	Participating, sending notifications
Ready	Passed the "commissioning" tests that certify national compliance with SSN but not yet using the system
No	No connection to SSN
(*)	Countries participating using the Web interface

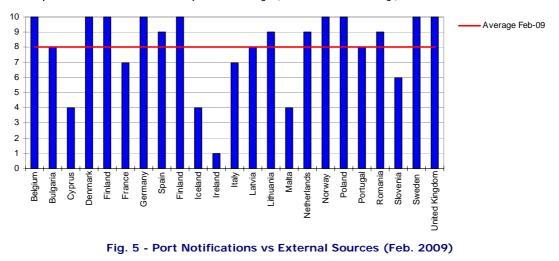
#### Table 3 - Status of Implementation per SSN Country

**EMSA comment** – **Greece** is conducting the commissioning tests for Port, Hazmat and Ship (AIS/MRS) messages and **Slovenia** has conducted the commissioning tests for Alerts.

### 4 - Data Quality

#### 4.1. – Port Notifications

Fig. 5 presents the results of data quality checks by comparing the information available from external data sources (port authority web pages, Lloyds Maritime Intelligence Unit and Sea-Web) with that available in SSN. 100% means that all information has been reported to SSN. The results are based on a sample of 10 notifications per country (chosen randomly).

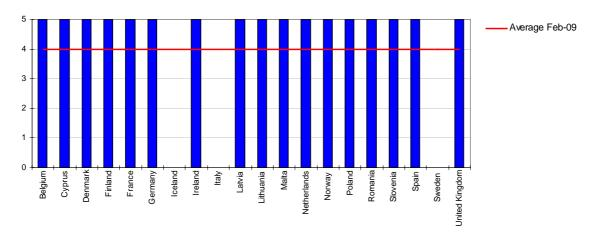


**EMSA comment** – Only 10 out of 23 MSs providing Port notifications are reporting all of the required information.

# 4.2. - Availability of Details in Messages

### 4.2.1 – Ship details

Fig. 6 shows the availability of details in Ship notifications. The results are shown per country, together with the monthly average. The results are based on a sample of 5 notifications per country (chosen randomly).



#### Fig. 6 - Availability of Ship Details (Feb. 2009)

**EMSA comment** – The average availability of Ship details in February was 89%, but there are still MSs with 0% availability (Iceland, Italy and Sweden). Iceland has already corrected this situation.

### 4.2.2 – Hazmat details

As can be seen in Table 1, there is a huge variation in the number of Hazmat notifications provided by individual MSs. This makes it difficult to develop meaningful statistics for the availability of Hazmat details. However, in order to be able to obtain a global indication of the availability of Hazmat details during February, the MSS analysed a sample of up to 5 submissions per MS (chosen randomly) and noted that, on average, they were present in 78% of notifications, although 3 countries recorded 0% availability (Cyprus, Italy and Sweden).