

Meeting: 10th SSN / LRIT Group Meeting

Place and date: Videoconferencing, 20 October 2021

Agenda item: SSN Data Quality Report

Document number: SSN/LRIT 10.5.1

Submitted by EMSA

Summary	This document presents SSN implementation at national level and the related data quality issues, including the interface with THETIS.
Action to be taken	As per paragraph 7.
Related documents	 a. 9th SSN/LRIT Group Meeting Report b. SSN/LRIT 9.5.1 – SSN and LRIT Data Quality Report c. SSN/LRIT 10.3.2 – Revision of SSN Operational documentation d. SSN/LRIT 10.4.1 – SSN Roadmap e. SSN/LRIT 10.4.2 – SSN version 5 implementation at EMSA and MS – progress report f. SSN/LRIT 10.5.2 – SSN/LRIT Revision of the Data Quality checks

1. INTRODUCTION

The purpose of the SSN Data Quality Report is to present the status of SSN implementation at national level and the related data quality issues, including the interface with THETIS. The report includes figures with the overall SSN performance and the particular behaviour of each national SSN system, and focuses on issues to be resolved.

2. SSN IMPLEMENTATION

Since the last reporting, the new SSN version 5.0 was deployed in the Training environment on 20 July 2021 enabling the MS which completed their national SSN V.5 systems to perform the commission tests. The following releases of SSN version 5 will include the upgrade of the web user interface and the mechanism for the SSN v5 transition (as agreed at the last SSN Group meeting, document SSN/LRIT 9.4.2). The plan is to deploy the full-scope SSN v5 in Production by December 2021. More details on SSN V5 implementation at EMSA and MS can be found in the progress report (SSN/LRIT 10.4.2).

Portugal is not yet fully compliant with SSN v4 (request-response functionality and provision of Security and Bunkers information is not implemented). The completion of the commissioning tests for SSN version 4 by Portugal is not yet scheduled.

Information on Bunkers is already reported by Croatia, Iceland, Italy, Lithuania, Malta, Norway, Poland, Romania and Sweden. Bulgaria, Cyprus, Estonia, Greece, Latvia and Slovenia even though commissioned, are not yet reporting Bunkers information.

On 18 August 2021 two new sections were added to the SSN Data Quality monthly report that EMSA's MSS issues for Member States. These checks are related to the Ro-Ro passenger ships and high-speed

passenger crafts in regular service falling within the scope of Directive (EU) 2017/2110. EMSA reports missing ship calls and missing ATA/ATD specifically for ships falling in this Directive.

On 15 September 2021, the most recent list of UNECE LOCODEs (i.e. version 2021-1, released on 06 July 2021) was uploaded in the Central Location Database (CLD). On 28 July 2021 the CLD version 1.4 and Central Organisations Database (COD) version 1.4 were deployed in Production.

The status of SSN implementation and notifications activity for each MS is shown in Annex I. Table 1 shows the implementation status by MS and table 2 shows the number of notifications by MS and by type of notification. The implementation status by notification type is described in the following sections.

2.1 PortPlus notifications

PortPlus notifications are widely reported by all MSs. However, MS mentioned below need to amend their implementation and/or operational procedures:

- The percentage of missing Port information from Belgium, Denmark, Finland, France, Germany, Lithuania, Malta, Montenegro, Portugal and Spain is high (more than 1% see Table 9).
- The percentage of missing Hazmat information from France, Ireland, Italy, Norway, Portugal, Spain and Sweden is very high (more than 5%, see Table 10).
- The percentage of missing Waste information from Croatia, France, Germany, Italy, the Netherlands, Norway, Portugal and Spain is high (more than 5%, see Table 1).
- The percentage of missing Security information from France, Germany, Greece, Italy, the Netherlands, and Sweden is high (more than 5%, see Table 1). Portugal has not yet implemented provision of Security information to SSN.
- The lack of availability of the detailed part of notifications (see Section 5.4) is still an issue for some MSs (i.e. Estonia for Ship MRS details; Ireland for Hazmat details and Portugal for Hazmat and MRS details).
- Rejections are still an issue for some countries (see Section 5.5), with over 0.2% of PortPlus notifications being rejected (Denmark, Finland, Germany, Greece, Ireland, Latvia, Montenegro, Portugal and Spain).
- Estonia, Finland, France, Germany, Greece and Spain do not always provide the mandatory "PreArrival24HoursNotificationDetails" element (which includes POB information), and/or they use the "unknown" value (99999) to identify POB for a significant number of ship calls.
- Bulgaria, France, Greece, Latvia, Malta, the Netherlands, Slovenia and Sweden report non-EU Departure Hazmat information for vessels coming from EU ports for a significant number of ship calls. It should be noted that, in these situations, the information provided overlaps with the information legitimately provided by departure ports and causes unnecessary data flows.
- The percentage of notifications lacking the ATA and/or the ATD from Bulgaria, Denmark, Finland, France, Germany, Iceland, Ireland, Italy, Latvia, Montenegro, the Netherlands, Norway, Portugal, Romania, Spain and Sweden is high (over 1%, see Table 14).

Recommendation 1: The MSs mentioned in paragraphs 2 and 2.1 are invited to provide feedback.

2.2 Exemptions

For information provided in SSN, MSs can grant four types of exemptions: port notifications (Article 15 of Directive 2002/59/EC), Hazmat notifications (Article 15 of Directive 2002/59/EC), Security notifications (Article 7 of Regulation (EC) No 725/2004) and Waste notifications (Article 9 of Directive 2000/59/EC).

The central SSN system includes a functionality whereby MSs may report these exemptions. Since deployment of SSN version 4, Member States might also benefit from granting exemptions for the following notification requirements:

- Exemption on Waste fees and Exemption on Waste Delivery (in addition to the existing Exemptions on Waste Notification previously named only *Waste*)
- Information on the waste types to which the Waste Exemption is applicable
- Information on the Ports to which the Exemption is applicable "Exemption applies to"
- Information on the Port Facilities to which the Security Exemption is applicable included under "Exemption applies to"

On 13 September 2021, the number of exemptions registered in SSN was 7,046 (3,245 were active and 3,801 were expired, see Table 3). Table 4 shows the number of ship calls that took place in August 2021 (i.e. ship calls with ATD in the reporting period), and the ways in which the detailed part of the notifications (24h Pre-Arrival, Hazmat, Waste and Security) was reported by MSs.

The figures show that:

- 3 MSs (Latvia, Portugal and Spain) do not have exemptions registered in SSN.
- Most of the exemptions granted to MS ports relate to Waste (72.3%). Pre-Arrival, Hazmat and Security exemptions account for 9.8%, 8.1% and 9.9% respectively.

Some Member States are not reporting the granted exemptions in SSN, thereby giving the impression that due notifications are missing.

It should be noted that following the SSN v3-v4 end of transition (December 2021), all exemptions must Identify the ports to which the exemption is applicable in the filed "Applies to". The entire "Scheduled Service" route is not subject to the exemption. In addition, the exemption type "Waste" must be updated to the new type "Waste Notification".

Recommendation 2: Member States are invited to register exemptions in SSN system and update the existing exemptions information in SSN, in particular the information regarding the Ports to which the Exemption is applicable, in order to allow SSN to associate the exemption information to the relevant voyage.

2.3 Ship MRS notifications

Table 6 shows the number of reporting systems that have been adopted by the IMO, and which should be reported to SSN.

Ship MRS notification are provided for all EU MRS systems adopted by IMO but there are some issues affecting the quality of MRS information which are being handled bilaterally with the concerned Member States.

Recommendation 3: MSs facing data quality issues related to MRS notifications are invited to take appropriate measures and/or contact EMSA for support its resolution.

2.4 Incident Reports (IR)

The exchange of IR information between MSs has not been widely implemented (see Table 7).

The content of Incident Reports is analysed and reported yearly to Member States in the "Implementation of SafeSeaNet and LRIT" report. The wrong classification of Incident Reports and provision of information solely in national language are unresolved issues.

Improvements to the Incident Report exchanged through SSN will be included in SSN version 5 following the proposal made by the Incident Report Working Group established by the HLSG 4th meeting (11 December 2018).

Recommendation 4: Member States are invited to report all Incident types in accordance with the SSN Incident Report Guidelines.

3. SSN COMMON OPERATIONAL PROCEDURES - COP

Among other things, the COP includes procedures for LOCODE management and steps to follow whenever the EMSA/MSS detects missing, inconsistent or erroneous data. MSs regularly receive short reports via email indicating missing ship calls or Hazmat information (whether or not the request/response mechanism is working); issues affecting LOCODES and rejected messages and; the provision of Waste, Security and ATAs and ATDs. It should be noted that, for issues associated with LOCODES, monthly reports are also provided to national PSC administrators to provide guidance on possible corrective action to be taken in THETIS.

Recommendation 5: MSs are invited to acknowledge the receipt of these individual monthly reports, and to take corrective actions, including liaising with the National Authority for PSC to avoid differences between supporting systems.

4. SSN SYSTEM AVAILABILITY AND PERFORMANCE

4.1 System availability

The performance levels for first semester of 2021 were as follows:

- a) The central SSN system was down six times, with a total duration of 8 hours 52 minutes. The maximum permissible period of continuous interruption was not exceeded, and the availability of the central SSN system was 99.8%.
- b) The SSN-THETIS interface was down seventy-three times, with a total duration of 26 hours 09 minutes. No information was lost (just delayed).
- c) No relevant full downtimes were detected in the national SSN systems.
- d) Significant partial downtimes were observed for some national SSN systems. These affected the delivery of PortPlus information and the service delivered by the THETIS system: Croatia (24h00m), Greece (41h55m), Ireland (12h18m, 49h01m), Lithuania (21h08m, 18h19m), Malta (23h01m), Montenegro (176h52m) and Portugal (37h34m).

Recommendation 6: MSs are invited to take appropriate measures to reduce downtimes as far as possible.

4.2 Member State back-up procedures

In accordance with the IFCD (v1.1.1, section 4.4), back-up procedures should be in place for each SSN system component, and should be implemented in the event of a failure or a scheduled interruption (as described in the SSN technical and operational documentation).

In the event of a failure or scheduled interruption, NCAs must ensure that SSN messages are stored and then transmitted to the central SSN system when communications and/or systems have recovered (a statement that is reinforced in the Common Operational Procedures document). The national and central SSN systems should be able to re-send messages for up to 2 weeks (ship position information may be down-sampled for this purpose).

The topic of data buffering is analysed and reported yearly to Member States in the "Implementation of SafeSeaNet and LRIT" report. On certain occasions, due to the low number of notifications provided and/or the short downtime, no conclusions were reached.

Recommendation 7: MSs are invited to store notifications during SSN intervention time windows, and to ensure that they are transmitted to the to the central SSN system when communications and/or systems have recovered (in accordance with Section 4.4 of the IFCD).

5. SSN DATA QUALITY

The main data quality issues detected are listed below:

- a) Missing PortPlus notifications (see Section 5.1 and Table 9, Annex III)
- b) Missing Hazmat information (see Section 5.2 and Table 10, Annex III)
- c) Missing Waste and Security information (see Section 5.3 and Table 1, Annex I)
- d) Availability of the detailed part of notifications (see Section 5.4 and Table 11, Annex III)
- e) Rejected notifications (see Section 5.5 and Table 12 and Table 13, Annex III)

In most cases, the reporting period was August 2021, but for missing Port and Hazmat information and Hazmat details, it was the first half of 2021. A summary of the findings is shown in Sections 5.1 - 5.5 below, and full details are available in Annex III.

5.1 Missing PortPlus notifications (ship calls)

EMSA checked 3,610 ships that visited EU ports in the first semester of 2021 and found that 38 of the due notifications were not sent to SSN (1.05% of ships). Figure 1 shows the overall trend by comparing the percentage figures for the previous reporting periods:

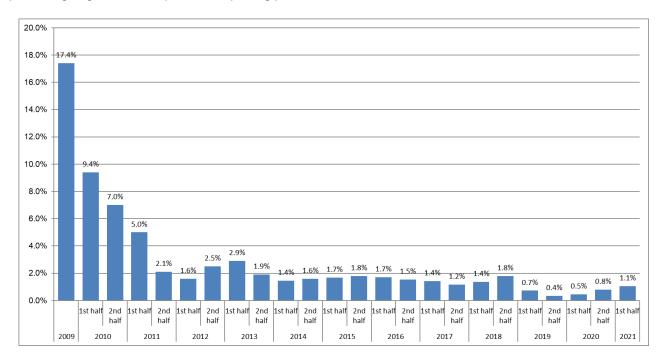


Figure 1 – Missing PortPlus notifications (ship calls) by reporting period

Table 9, Annex III includes the detailed results by MS.

Recommendation 8: MSs are invited to ensure that all notifications are provided in compliance with the requirements of Article 4 of Directive 2002/59/EC (as amended) and Article 24 of Directive 2009/16 (as amended).

5.2 Missing Hazmat information

6.2% of the due Hazmat EU and Hazmat non-EU Departure notifications were not sent to SSN (i.e. 184 out of 2,989 notifications for ships carrying dangerous or polluting goods).

With respect to the percentage figures for vessels having departed from MS ports with Hazmat cargoes on board (Hazmat EU Departure), the percentage of missing notifications decreased from 8.7% to 4.8% (Figure 2 – blue data). For Hazmat non-EU Departures, the percentage of missing notifications decreased from 12.3% to 8.5% (Figure 2 – green data).

Figure 2 shows the overall trend by comparing the percentage figures for the previous reporting periods, and it can be seen that the situation improved in the first semester of 2021 showing the best figures ever. Some MSs should continue to improve their procedures for reporting Hazmat information (e.g. France, Ireland, Spain and Sweden), as they have still a significant percentage of the reported issues but nothing that the reporting is improving.

The checks are based on the data already available in the SSN database, as each MRS notification provided to SSN contains information, whether or not Hazmat is carried on board when passing through the MRS.

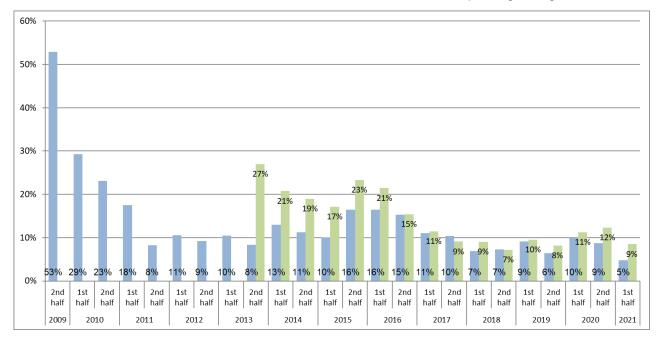


Figure 2 – Missing Hazmat information by reporting period (Hazmat EU Departure – Blue; and Hazmat non-EU Departure – Green)

Table 10, Annex III includes the detailed results by MS.

Recommendation 9: Member States are invited to ensure that all notifications are provided in compliance with the requirements of Article 13 of Directive 2002/59/EC (as amended).

5.3 Missing Waste and Security information

Directive 2010/65/EU (i.e. the "Reporting Formalities Directive") applies to ships arriving at, and departing from, ports situated in MSs. It requires MSs to "accept the fulfilment of reporting formalities in electronic format and their transmission via a single window" no later than 1 June 2015. Article 6 of the Directive requires MSs to ensure that information received in accordance with the reporting formalities provided in a legal act of the

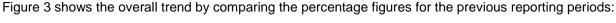
union is made available in their national SafeSeaNet systems, and to make relevant parts of such information available to other MSs via the central SafeSeaNet system.

Please note that following the SSN v3-v4 end of transition, the exemptions should:

- Identify the ports to which the exemption is applicable in the filed "Applies to". The entire "Scheduled Service" route is not subject to the exemption;
- Update the exemption type "Waste" by the new type "Waste Notification".

As from April 2021, these two changes were implemented in the data quality checks which might have an impact on the number of missing notifications, should the necessary changes were not done into SSN (i.e.: identify in the "Applies to" list which ports of the "Schedule Service" route are exempted to report the corresponding information).

The percentage of missing Waste and Security notifications were 19% and 11.3% of ship calls respectively (see Table 1), as compared to 20.6% and 9.1% in the previous period. These numbers need to be further analysed in order to understand the difference between the numbers of ship calls and the associated Waste and Security notifications. When analysing the figures, exemptions registered in SSN system, ship type (regarding availability of Waste and Security information), gross tonnage and domestic voyages (regarding availability of Security information) were taken into account.



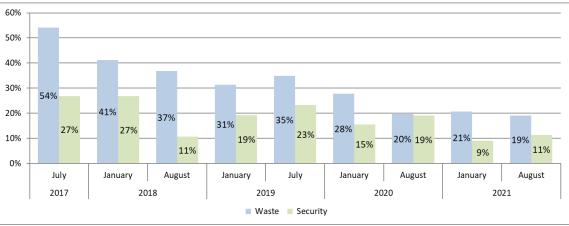


Figure 3 – Missing Waste (Blue) and Security (Green) information by reporting period

Recommendation 10: Member States are invited to ensure that all notifications are provided in compliance with the requirements of Directives 2002/59/EC (as amended) and 2010/65/EU, and to analyse the difference between the numbers of ship calls and the relevant Waste and Security notifications.

5.4 Availability of the detailed part of notifications

Since the detailed part of PortPlus notifications (Hazmat, Security and Bunkers details) is available to MSs via the machine-to-machine interface upon request, it must be ensured that the request-response mechanism is operational at all times.

According to the current design of SSN, should the request-response mechanism not be working, the contact details of the reporting authority should be provided to the requester. MSs should therefore ensure that these details are kept updated and available on a 24/7 basis as a back-up solution for the provision of the detailed part of notifications.

The status of the availability of the detailed part of notifications provided by MSs is shown in Table 11, Annex III. The table shows that the issues with request/response mechanism were found for the following Member States: Estonia (MRS details), Iceland (Hazmat, Ship MRS, Security and Bunkers details), Ireland (Hazmat details) and Portugal (Hazmat and Ship MRS details). The issue with Iceland is being investigated by EMSA, as the request messages although generated by the Central SSN are not sent to the Icelandic National SSN.

Recommendation 11: Estonia, Iceland, Ireland and Portugal are invited to ensure that the detailed part of the relevant notifications is made available to MS data requesters in electronic format.

Recommendation 12: MSs are invited to ensure that their contact details are kept updated and made available to MS data requesters on a 24/7 basis as a back-up solution for the provision of the detailed part of notifications.

5.5 Rejected notifications

The most frequent causes for the rejection of PortPlus notifications were as follows:

- A Port Plus notification must have ETAtoNextPort subsequent to the ETDFromPortOfCall. ETAtoNextPort greater than ETDFromPortOfCall (33%);
- The IMO number is not valid (32.7%);
- Departure Notification Details once provided should be repeated in all update messages (10.5%);
- ATAToPortOfCall should be provided when ATDFromPortOfCall is reported (6.4%);
- The message identified by MSRefId [] has already been registered in SSN (Sent by []) (3.3%);
- Arrival Notification Details once provided should be repeated in all update messages (3%).

The results can be found in Annex III (Tables 12 and 13). It should be noted that missing messages affect the proper implementation of both the VTMIS and PSC Directives.

In order to better support MSs in analysing the rejected notifications, and to decrease the number of rejections, it was agreed that the list of errors and warnings generated by central SSN will be revised, and that it will be included in the XML RG. The "SSN/LRIT 2.4.3" document described the proposed changes and amendments to messages implemented at central level.

Recommendation 13: MSs are invited to rectify the reported quality problems in order to ensure that rejected messages are eliminated, in particular by implementing checking rules in order to minimise inconsistent data in national SSN systems.

6. SSN INTERFACE WITH THETIS

6.1 ATA and ATD not provided via PortPlus notifications

MSs have the responsibility to provide the actual times of arrival (ATA) and departure (ATD) for ships calling at their ports and anchorages¹ to the THETIS inspection database via SSN within a reasonable time (THETIS only recognises a ship call when the ATA has been provided). This section evaluates the availability of ATA/ATD information in SSN for vessels falling within the scope of Directives 2009/16/EC and (EU) 2017/2110.

43,704 of the ship calls created in SSN during August 2021 (via PortPlus) fell within the scope of these Directives (see Table 14, Annex IV). On average, 1.5% of ship call notifications lacked both the ATA and the ATD. In addition, a further 1% lacked only the ATD, despite the ships having already departed. The overall

¹ For THETIS, the ATA/ATD to anchorage shall be notified (through SSN) only when the anchorage is within the jurisdiction of the port and there is a ship-shore interface.

situation has worsened in comparison with last reporting period (January 2021) and further effort is required from Member States to improve it (see Figures 4 and 5 in Annex IV).

Recommendation 14: MSs are required to ensure that correct ATA and ATD information is always provided in compliance with the requirements of Article 24 of Directive 2009/16/EC (as amended).

6.2 Timeliness of ATA and ATD reported in SSN

Article 24 of Directive 2009/16/EC on PSC requires that ATA and ATD information for all ships calling at MS ports or anchorages "is transferred within a reasonable time to the inspection database through SafeSeaNet, together with an identifier of the port concerned". THETIS implemented a new rule in June 2012 in order to reject ATAs or ATDs which are provided more than 3 hours in advance of the system date and time.

EMSA compared the timeliness of ATA and ATD information with the date/time sent (the "SentAt" element in the notification), and Annex IV (Table 15) shows the results by MS. Croatia, Denmark, Ireland, Montenegro, Portugal, Spain and Sweden are the mostly affected. ATAs and ATDs provided more than 3 hours in advance, and which were therefore rejected by THETIS, affect 0.13% of overall ship calls. ATA and ATD information provided more than 3 hours late affected 12% and 10.1% of overall ship calls respectively. These notifications were not rejected by THETIS.

Recommendation 15: MSs are required to provide the actual times of arrival (ATA) and departure (ATD) for ships calling at their ports and anchorages via SSN within a reasonable time in compliance with the requirements of Article 24 of Directive 2009/16/EC (as amended).

7. ACTIONS PROPOSED

Member States are invited to provide feedback on the reported issues.

Annex I: SSN system implementation by Member State

		SS	N Data Q	uality			SSN In	terface with Thetis			
		Missing li	nformatior			ATA / ATD	Availability	Timeliness of	reporting		
Member State	PortPlus	Hazmat	Waste	Security	PortPlus Rejections	Only ATD missing	ATA & ATD missing	ATA / ATD more than 3h in advance (rejected by Thetis)	ATA / ATD more than 72h late	SSN Version	Relevant issues affecting Member State
Belgium	1.1%	2.7%	2.5%	1.0%	0.01%	0.4%	0.1%	0.0%	0.0%	v4	- High number of missing Port information (Aug 2021)
Bulgaria	0.0%	0.0%	0.3%	0.0%	0.05%	3.1%	0.4%	0.0%	0.3%	V4	 Hazmat nonEU departure reported for vessels coming from EU ports (Sep 2016) High number of ship calls missing ATA and/or ATD (Aug 2020) Use of the 'unknown ZZUKN' Next Port of Call value in Hazmat EU departure (Aug 2021)
Croatia	0.8%	1.6%	54.8%	0.9%	0.10%	0.4%	0.0%	0.0%	3.5%	v4	 High number of missing Waste information (Mar 2017) High number of Waste and Security provided after ship arrival to the port (Aug 2019) High number of ship calls reporting ATA and/or ATD more than 72h late (Sep 2018)
Cyprus	0.0%	0.0%	0.5%	2.3%	0.00%	0.0%	0.0%	0.6%	0.0%	v4	 High number of ship calls reporting ATA and/or ATD more than 3h in advance (Aug 2019) High number of Hazmat EU departure provided after ship departure from the port (Aug 2021)
Denmark	1.7%	4.2%	1.6%	0.9%	0.47%	2.4%	0.4%	0.1%	2.0%	v4	 High number of missing Port information (Aug 2021) High number of rejected PortPlus notifications (Mar 2019) High number of ship calls reporting ATA and/or ATD more than 72h late (Sep 2020) High number of ship calls missing ATA and/or ATD (Sep 2020) Use of the 'unknown ZZUKN' Next Port of Call value in Hazmat EU departure (Aug 2021)
Estonia	0.9%	1.0%	0.1%	0.0%	0.05%	0.0%	0.0%	0.0%	0.2%	v4	- Ship MRS details not available upon request (Mar 2016) - Use of the dummy Persons on Board (POB) value (Sep 2016)
Finland	2.6%	3.8%	4.9%	0.0%	0.26%	1.1%	0.1%	0.0%	0.2%	v4	 High number of missing Port (May 2021) High number of rejected PortPlus notifications (Mar 2018) High number of ship calls missing ATA and/or ATD (Mar 2017) Use of the dummy Persons on Board (POB) value or missing to provide this value (Sep 2014)
France	1.1%	11.8%	19.6%	14.7%	0.01%	0.8%	0.3%	0.0%	0.5%	v4	 High number of missing Port information (Aug 2021), Hazmat (May 2021), Waste (Mar 2017) and Security information (Mar 2017) High number of Hazmat nonEU departure provided after ship arrival to the port (Mar 2020) Hazmat nonEU departure reported for vessels coming from EU ports (Aug 2017) Use of the dummy Persons on Board (POB) value or missing to provide this value (Jun 2009) Use of the 'unknown ZZUKN' Next Port of Call value in Hazmat EU departure (Feb 2016) High number of ship calls missing ATA and/or ATD (Aug 2021)
Germany	2.1%	1.0%	16.7%	6.8%	0.46%	1.1%	2.4%	0.0%	0.8%	v4	 High number of missing Port (May 2021), Waste (Mar 2017) and Security information (Mar 2017) High number of rejected PortPlus notifications (Sep 2016) Use of the dummy Persons on Board (POB) value (Sep 2018)
Greece	0.5%	2.5%	1.28%	39.50%	0.16%	0.5%	0.2%	0.0%	0.5%	v4	 High number of missing Security information (Mar 2020) High number of Waste provided after ship arrival to the port (Mar 2020) Hazmat nonEU departure reported for vessels coming from EU ports (Aug 2021)

Table 1 – Implementation status by Member State on 13 September 2021

		SS	N Data Q	uality			SSN In	terface with Thetis			
		Missing Ir	nformatior			ATA / ATD	Availability	Timeliness of	reporting		
Member State	PortPlus	Hazmat	Waste	Security	PortPlus Rejections	Only ATD missing	ATA & ATD missing	ATA / ATD more than 3h in advance (rejected by Thetis)	ATA / ATD more than 72h late	SSN Version	Relevant issues affecting Member State
Iceland	0.0%	-	0.0%	0.0%	0.00%	0.2%	3.9%	0.0%	0.0%	v4	- High number of ship calls missing ATA and/or ATD (Sep 2015) - Hazmat, Ship MRS,Security and Bunkers details not available upon request (May 2021)
Ireland	0.0%	11.8%	0.0%	0.0%	0.37%	1.2%	0.3%	8.7%	1.3%	v4	 High number of missing Hazmat information (Mar 2017) High number of rejected PortPlus notifications (Aug 2019) High number of ship calls missing ATA and/or ATD (Sep 2020) High number of ship calls reporting ATA and/or ATD more than 3h in advance (Aug 2021) and more than 72h late (Sep 2020) High number of Hazmat nonEU departure, Waste and Security provided after ship arrival to the port (Aug 2021) Hazmat details not available
Italy	0.6%	8.3%	38.7%	5.9%	0.01%	0.8%	0.7%	0.1%	0.8%	v4	 High number of missing Hazmat (May 2021), Waste (Mar 2017) and Security information (Mar 2020) High number of Waste provided after ship arrival to the port (Mar 2020) High number of ship calls reporting ATA and/or ATD more than 3h in advance (Aug 2020) High number of ship calls missing ATA and/or ATD (Aug 2021)
Latvia	0.0%	1.4%	0.0%	0.0%	0.21%	1.2%	0.0%	0.0%	0.0%	v4	 High number of rejected PortPlus notifications (Aug 2019) High number of ship calls missing ATA and/or ATD (Aug 2021) Non-EU Departure Hazmat reported for vessels coming from EU ports (Aug 2021)
Lithuania	1.4%	1.4%	0.0%	0.0%	0.02%	0.8%	0.0%	0.0%	0.0%	v4	- High number of missing Port information (Aug 2021)
Malta	2.5%	4.5%	0.9%	0.3%	0.04%	0.0%	0.0%	0.0%	0.2%	v4	 High number of missing Port information (Aug 2021) Non-EU Departure Hazmat reported for vessels coming from EU ports (Mar 2018) Use of the 'unknown ZZUKN' Next Port of Call value in Hazmat EU departure (Aug 2021)
Montenegro	4.8%	n.a.	n.a.	n.a.	0.47%	2.7%	1.4%	0.0%	3.7%	v4	 High number of missing Port information (Aug 2021) High number of ship calls missing ATA and/or ATD (Aug 2019) High number of ship calls reporting ATA and/or ATD more than 72h late (Mar 2019) High number of rejected PortPlus notifications (Aug 2021)
Netherlands	0.0%	0.9%	11.2%	7.3%	0.11%	1.3%	0.3%	0.0%	0.9%	v4	 High number of missing Waste (Mar 2017) and Security (May 2021) information Hazmat nonEu departure reported for vessels coming from EU ports (Aug 2017) High number of ship calls missing ATA and/or ATD (Sep 2020)
Norway	0.6%	9.8%	6.8%	4.8%	0.00%	3.2%	3.1%	0.0%	0.2%	v4	 High number of missing Hazmat (Aug 2019) and Waste (Mar 2017) information High number of ship calls missing ATA / ATD (Sep 2015) High number of Hazmat EU departure provided after ship departure from the port (Aug 2021)
Poland	0.0%	1.7%	0.6%	0.2%	0.01%	0.4%	0.0%	0.0%	0.2%	v4	- High number of Hazmat EU departure provided after ship departure from the port (Aug 2021)
Portugal	5.4%	7.0%	7.3%	-	0.80%	2.5%	6.0%	0.0%	1.7%	v3	 High number of missing Port (Mar 2020), Hazmat (May 2021) and Waste (Sep 2020) information High number of rejected PortPlus notifications (Aug 2019) High number of ship calls missing ATA and/or ATD (Sep 2018) High number of ship calls reporting ATA and/or ATD more than 72h late (Sep 2020) High number of Hazmat nonEU departure (Mar 2018) and Waste (Sep 2020) provided after ship arrival to the port SSN v4 not yet fully implemented Request-Response mechanism not working

Table 1 – Implementation status by Member State on 13 September 2021 (cont.)

		SS	N Data Q	uality			SSN In	terface with Thetis	;		
		Missing Ir	nformatior	า		ATA / ATD	Availability	Timeliness of	f reporting		
Member State	PortPlus	Hazmat	Waste	Security	PortPlus Rejections	Only ATD missing	ATA & ATD missing	ATA / ATD more than 3h in advance (rejected by Thetis)		SSN Version	Relevant issues affecting Member State
Romania	0.0%	0.0%	0.2%	0.3%	0.00%	0.6%	0.8%	0.0%	0.0%	v4	- High number of ship calls missing ATA and/or ATD (Aug 2019) - Use of the 'unknown ZZUKN' Next Port of Call value in Hazmat EU departure (Aug 2021)
Slovenia	0.0%	0.0%	0.0%	0.0%	0.00%	0.8%	0.0%	0.0%	0.0%	v4	- Hazmat nonEu departure reported for vessels coming from EU ports (Sep 2016)
Spain	1.5%	22.4%	63.0%	2.5%	1.06%	0.5%	3.2%	0.0%	1.8%		 High number of missing Port (Aug 2021), Hazmat (Sep 2016) and Waste (Mar 2017) information High number of rejected PortPlus notifications (Aug 2019) High number of ship calls missing ATA and/or ATD (Sep 2020) High number of ship calls reporting ATA and/or ATD more than 72h late (Mar 2017) Use of the dummy Persons on Board (POB) value (Jan 2009) High number of Hazmat nonEU departure provided after ship arrival to the port (Mar 2020) High number of Hazmat EU departure provided after ship departure from the port (Mar 2018)
Sweden	0.0%	12.6%	0.0%	36.4%	0.00%	0.8%	0.3%	0.0%	1.7%	v4	 High number of missing Hazmat (Mar 2017) and Security (Mar 2017) information High number of ship calls missing ATA and/or ATD (Sep 2020) High number of ship calls reporting ATA and/or ATD more than 72h late (Sep 2020) High number of Hazmat EU departure provided after ship departure from the port (Aug 2019) Non-EU Departure Hazmat reported for vessels coming from EU ports (Aug 2021)
Total	1.1%	6.2%	19.0%	11.3%	0.29%	1.0%	1.5%	0.13%	1.0%	-	Updated: 13 September 2021

Table 1 – Implementation status by Member State on 13 September 2021 (cont.)

Member State		Shipcalls		AIS ⁽¹⁾	MRS	Incident	Total
	New	Updates	Cancelations	740		Reports	
Belgium	13,121	167,538	378	46,560,324	468	15	46,741,844
Bulgaria	1,595	9,153	27	3,935,689	-	3	3,946,467
Croatia	2,046	8,556	8	14,025,554	3,859	60	14,040,083
Cyprus	1,481	18,056	36	7,827,050	-	3	7,846,626
Denmark	13,703	40,556	345	62,714,667	29,611	3	62,798,885
Estonia	5,244	28,315	68	32,046,971	37,669	5	32,118,272
Finland	14,697	77,420	347	22,088,072	19,151	88	22,199,775
France	25,315	164,830	2,324	38,244,368	68,803	220	38,505,860
Germany	27,037	118,578	293	114,105,691	-	6	114,251,605
Greece	72,190	239,760	1,160	28,072,619	-	37	28,385,766
Iceland	1,247	2,485	87	21,379,910	403	-	21,384,132
Ireland	6,968	27,130	37	10,017,252	124	4	10,051,515
Italy	31,178	193,052	736	49,432,053	11,150	255	49,668,424
Latvia	3,277	21,542	34	5,941,817	-	8	5,966,678
Lithuania	2,418	24,557	80	4,314,680	-	21	4,341,756
Malta	4,764	37,031	276	4,267,239	-	16	4,309,326
Montenegro	247	488	4	1,651,808	-	-	1,652,547
Netherlands	23,109	329,622	1,130	129,765,666	-	45	130,119,572
Norway	78,261	485,927	6,391	170,439,606	563	9	171,010,757
Poland	7,937	79,531	410	17,185,502	10,968	9	17,284,357
Portugal	5,790	36,027	492	12,896,344	2,592	10	12,941,255
Romania	2,594	15,816	89	9,875,170	-	2	9,893,671
Slovenia	1,484	7,693	32	1,693,648	785	1	1,703,643
Spain	69,398	525,155	6,884	65,867,414	53,186	49	66,522,086
Sweden	23,868	160,602	990	84,123,848	-	48	84,309,356
Total	438,969	2,819,420	22,658	958,472,962	239,332	917	961,994,258

(1) Includes AIS information transmitted through message-based and streaming mechanisms

Table 2 – Number of notifications by Member State and by type of notification

Reporting period: January – June 2021

		Expired e	xemptions			Active ex	emptions		Sche	duled (upcon	ning) exem	ptions	
Member State	Hazmat	Pre-Arrival	Waste	Security	Hazmat	Pre-Arrival	Waste	Security	Hazmat	Pre-Arrival	Waste	Security	Total
Belgium	•	3	449	42	•	-	180		-	-		-	674
Bulgaria	-	-	2	-	-	-	-	-	-	-	-	-	2
Croatia	-	44	-	-	-	31	-	-	-	-	-	-	75
Cyprus	-	-	1	-	-	-	-	-	-	-	-	-	1
Denmark	-	3	-	-	42	30	101	39	-	-	-	-	215
Estonia	1	-	70	8	-	-	21	18	-	-	-	-	118
Finland	1	13	104	27	-	-	123	13	-	-	-	-	281
France	39	14	533	96	9	6	275	43	-	-	-	-	1,015
Germany	-	-	70	8	-	-	538	61	-	-	-	-	677
Greece	-	27	-	1	-	103	59	5	-	-	-	-	195
Iceland	1	2	2	2	3	7	21	3	-	-	-	-	41
Ireland	-	-	13	23	-	-	4	2	-	-	-	-	42
Italy	245	94	773	5	30	3	312	57	-	-	-	-	1,519
Latvia	-	-	-	-	-	-	-	-	-	-	-	-	-
Lithuania	-	-	478	19	-	-	201	35	-	-	-	-	733
Malta	-	-	-	-	-	-	2	-	-	-	-	-	2
Netherlands	-	-	82	56	-	-	296	14	-	-	-	-	448
Norway	-	-	-	-	10	10	28	12	-	-	-	-	60
Poland	-	-	13	1	-	1	34	27	-	-	-	-	76
Portugal	-	-	-	-	-	-	-	-	-	-	-	-	-
Romania	-	-	-	-	47	47	188	47	-	-	-	-	329
Slovenia	-	-	4	-	-	-	-	-	-	-	-	-	4
Spain	-	-	-	-	-	-	-	-	-	-	-	-	-
Sweden	2	1	66	2	4	5	194	34	-	-	-	-	308
Total	289	201	2,660	290	145	243	2,577	410		-	-	-	6,815

Table 3 – Number of exemptions by type of notification registered in SSN on 13 September 2021

	Shipcalls										
Mambas Ctata	Total	With Pre-Arrival		With Hazmat			With Waste		With Security		
Member State		Information Reported	Exemption Registered	Hazmat nonEu Reported	Hazmat Eu Reported	Exemption Registered	Information Reported	Exemption Registered	Domestic	Information Reported	Exemption Registered
Belgium	2,152	2,039	-	484	1,199	-	1,721	213	132	1,828	-
Bulgaria	313	261	-	287	53	-	312	-	33	270	-
Croatia	2,590	282	-	16	66	-	372	-	115	232	-
Cyprus	234	218	-	32	59	-	234	-	5	216	-
Denmark	2,510	2,032	-	24	364	-	1,668	439	697	939	32
Estonia	966	806	-	48	433	-	877	86	33	417	498
Finland	2,763	2,170	-	34	747	-	963	1,640	816	1,875	1
France	4,820	3,335	237	559	2,301	1,004	1,710	2,399	1,136	2,967	486
Germany	4,866	4,179	-	153	1,863	-	2,253	1,783	-	2,309	2,096
Greece	22,424	7,491	537	300	2,133	-	19,500	1,128	15,322	1,383	3
Iceland	434	175	-	27	42	-	402	12	305	109	-
Ireland	1,196	1,165	-	460	516	-	1,157	-	97	1,060	-
Italy	7,064	4,555	-	397	1,614	-	3,654	599	3,856	2,534	99
Latvia	523	548	-	15	133	-	518	-	15	501	-
Lithuania	441	380	-	29	150	-	439	-	-	364	73
Malta	819	536	-	280	444	-	443	10	164	623	-
Montenegro	66	31	-	-	-	-	-	-	2	-	-
Netherlands	4,554	3,748	-	1,848	2,185	-	3,208	589	620	2,954	178
Norway	3,101	2,846	-	23	615	102	2,780	116	1,791	1,115	55
Poland	1,475	1,215	-	49	453	-	1,215	237	151	937	272
Portugal	906	887	-	63	375	-	841	-	381	-	-
Romania	405	358	-	92	56	-	406	-	30	373	-
Slovenia	136	107	-	73	70	-	136	-	-	130	-
Spain	14,723	9,358	-	454	1,414	-	5,196	-	7,557	3,482	-
Sweden	4,639	3,517	-	39	1,105	-	4,599	-	1,245	1,491	639
Total	84,120	52,239	774	5,786	18,390	1,106	54,604	9,251	34,503	28,109	4,432

Table 4 – Number of ship calls and how the detailed part of notifications is reported by Member States (reporting period: August 2021)

	Messaging Interface		Streaming Interface
Member State	Ship AIS	AIS Reports	Regional Server / Proxy
Belgium	-	12,280,615	North Sea
Bulgaria	-	1,634,478	MARES
Croatia	-	5,852,934	MARES
Cyprus	-	3,306,570	MARES
Denmark	-	19,725,104	HELCOM
Estonia	-	8,228,563	HELCOM
Finland	-	6,754,414	HELCOM
France	-	12,989,840	North Sea and MARES (Mediterranean Coast)
Germany	794,502	36,432,771	HELCOM
Greece	-	11,325,454	MARES
Iceland	-	6,337,773	North Atlantic
Ireland	-	2,962,552	North Sea
Italy	-	18,151,751	MARES
Latvia	-	1,279,130	HELCOM
Lithuania	-	915,932	HELCOM
Malta	-	1,205,998	MARES
Montenegro	-	671,622	MARES
Netherlands	-	36,111,312	North Sea
Norway	-	40,929,377	North Atlantic
Poland	-	4,652,058	HELCOM
Portugal	-	3,724,260	MARES
Romania	-	2,677,084	MARES
Slovenia	-	453,234	HELCOM
Spain	-	22,933,659	MARES
Sweden	-	21,239,533	HELCOM
Total	794,502	282,776,018	

Table 5 – Number of AIS reports by Member State and Interface (reporting period: August 2021)

Member State	MRS	Area	Ship MRS Notifications
Belgium	WETREP	EU Atlantic Coast (only for ships carrying heavy grade oils)	58
Bulgaria	-	-	-
Croatia	ADRIREP	Adriatic Sea	725
Cyprus	-	-	-
Denmark	BELTREP	Great Belt	2,146
	SOUNDREP	The Sound	2,992
Estonia	GOFREP	Gulf of Finland	7,212
Finland	GOFREP	Gulf of Finland	3,558
France	BONIFREP	Strait of Bonifacio (only DPG)	306
	CALDOVREP	Dover Strait/ Pas de Calais	2,951
	MANCHREP	Off Les Casquests/ La Manche	4,816
	OUESSREP	Off Ouessant	3,556
	WETREP	EU Atlantic Coast (only for ships carrying heavy grade oils)	9
Germany	-	-	-
Greece	-	-	-
Iceland	TRANSREP	South & South West coast of Iceland	116
Ireland	WETREP	EU Atlantic Coast (only for ships carrying heavy grade oils)	11
Italy	ADRIREP	Adriatic Sea	1,792
	BONIFREP	Strait of Bonifacio (only DPG)	313
Latvia	-	-	-
Lithuania	-	-	-
Malta	-	-	-
Montenegro	-	-	-
Netherlands	-	-	-
Norway	BAREP	Barents Sea	92
Poland	GDANREP	Gulf of Gdansk	2,046
Portugal	COPREP	Coast of Portugal	524
	WETREP	EU Atlantic Coast (only for ships carrying heavy grade oils)	22
Romania	-	-	-
Slovenia	ADRIREP	Adriatic Sea	128
Spain	CANREP	Canary Islands (only for ships carrying heavy grade oils)	32
	FINREP	Finisterre (NW Coast of Spain)	2,772
	GATREP ⁽¹⁾	Gulf of Almeria (Gata Cape)	2,637
	GIBREP	Strait of Gibraltar	3,540
	WETREP	EU Atlantic Coast (only for ships carrying heavy grade oils)	49
Sweden	SOUNDREP ⁽²⁾	The Sound	-
Total			42,403

(1) Voluntary Ship Reporting System

(2) Sweden SOUNDREP reports are transmitted to SSN by Denmark

Table 6 – Number of MRS reports by Member State and SSN Protocol (reporting period: August 2021)

Member State				Incider					Prot	ocol	Total
	SITREP	POLREP	WASTE	L&F Containers	Failed Notification	Pilot / Port Report	VTS Rules Infringement	Others	XML	WEB	
Belgium	14	1	-	-	-	-	-	-	14	1	15
Bulgaria	-	-	-	-	1	2	-	-	3	-	3
Croatia	22	1	-	-	1	-	28	8	60	-	60
Cyprus	-	-	-	-	-	-	1	-	-	1	1
Denmark	3	-	-	-	-	-	-	-	-	3	3
Estonia	4	-	-	-	-	-	1	-	5	-	5
Finland	52	-	-	-	2	-	28	6	88	-	88
France	71	100	1	-	1	19	3	25	198	22	220
Germany	6	-	-	-	-	-	-	-	-	6	6
Greece	22	2	1	-	1	-	2	9	-	37	37
Iceland	-	-	-	-	-	-	-	-	-	-	-
Ireland	3	1	-	-	-	-	-	-	-	4	4
Italy	162	-	-	-	1	16	2	74	-	255	255
Latvia	5	2	-	-	1	-	-	-	-	8	8
Lithuania	12	-	-	-	-	-	-	9	21	-	21
Malta	7	-	-	-	-	-	3	6	-	16	16
Netherlands	35	-	-	1	-	-	-	9	-	45	45
Norway	8	-	-	-	-	-	-	1	-	9	9
Poland	3	-	-	-	-	-	1	5	8	1	9
Portugal	9	-	-	-	-	-	-	1	-	10	10
Romania	2	-	-	-	-	-	-	-	-	2	2
Slovenia	-	-	-	-	-	1	-	-	1	-	1
Spain	46	-	-		-	-	-	3	49	-	49
Sweden	8	-	-	-	-	-	34	6	-	48	48
Total	494	107	2	1	8	38	103	162	447	468	915

Table 7 – Number of Incident Reports by Member State and by Type (reporting period: January-June 2021)

Annex III: Data quality

		alf 2021 - Jun 2021)											
Member State	Nr. Checks	Notifications	2016	2017		20	18	20	19	20	20	2021	Evolution
	NI. CHECKS	Missing	Jul-Dec	Jan-Jun	Evolution								
Belgium	179	2	0%	0%	0%	1%	1%	1%	0%	0%	1%	1.12%	
Bulgaria	110	0	0%	0%	0%	0%	0%	0%	0%	0%	0%	0.00%	
Croatia	131	1	0%	0%	0%	0%	4%	0%	1%	0%	0%	0.76%	
Cyprus	118	0	0%	1%	1%	0%	0%	4%	0%	0%	1%	0.00%	
Denmark	179	3	1%	3%	2%	5%	6%	4%	1%	1%	0%	1.68%	
Estonia	113	1	0%	0%	0%	0%	2%	2%	1%	0%	2%	0.88%	
Finland	195	5	0%	0%	3%	0%	1%	1%	0%	1%	2%	2.56%	
France	181	2	0%	1%	1%	1%	2%	1%	0%	0%	0%	1.10%	
Germany	195	4	1%	3%	2%	2%	2%	0%	0%	1%	1%	2.05%	
Greece	182	1	0%	1%	3%	0%	4%	0%	0%	0%	1%	0.55%	
celand	120	0	0%	0%	1%	1%	1%	0%	0%	0%	1%	0.00%	
reland	113	0	1%	1%	1%	1%	0%	0%	1%	0%	0%	0.00%	
taly	165	1	0%	1%	2%	4%	2%	1%	0%	0%	3%	0.61%	
_atvia	112	0	0%	0%	0%	0%	0%	0%	0%	0%	0%	0.00%	
_ithuania	139	2	0%	0%	0%	0%	1%	0%	0%	0%	0%	1.44%	
Valta	40	1	9%	12%	1%	3%	5%	0%	0%	0%	0%	2.50%	ul
Vontenegro	83	4	-	-	-	-	5%	0%	0%	0%	0%	4.82%	
Netherlands	180	0	1%	1%	0%	0%	0%	1%	0%	0%	1%	0.00%	
Norway	180	1	4%	2%	3%	4%	5%	1%	1%	0%	2%	0.56%	
Poland	120	0	0%	0%	0%	0%	0%	0%	0%	0%	0%	0.00%	
Portugal	130	7	7%	-	1%	3%	1%	1%	5%	9%	2%	5.38%	I
Romania	129	0	1%	0%	1%	1%	1%	1%	1%	0%	1%	0.00%	
Slovenia	140	0	0%	1%	1%	1%	0%	0%	0%	0%	0%	0.00%	
Spain	195	3	2%	0%	1%	0%	1%	0%	0%	0%	1%	1.54%	
Sweden	181	0	10%	3%	0%	1%	1%	0%	0%	0%	0%	0.00%	I.
「otal	3,610	38	1.5%	1.4%	1.2%	1.4%	1.8%	0.7%	0.4%	0.5%	0.8%	1.05%	

Table 9 – Missing Port notifications by Member State and by reporting period

					н	azmat EL	J Departı	ıre											Ha	azmat non	n-EU De	parture				
Member State		t half 2021 21 - Jun 2021)												Member State		t half 2021 21 - Jun 2021)										
	Nr.	Notifications	2016	20	17	20'	18	20 [.]	19	202	20	2021			Nr.	Notifications	2016	201	7	2018	в	20 [.]	19	202	20	2021
	Checks	Missing	Jul- Dec	Jan- Jun	Jul- Dec	Jan- Jun	Jul- Dec	Jan- Jun	Jul- Dec	Jan- Jun	Jul- Dec	Jan- Jun	Evolution		Checks	Missing	Jul- Dec	Jan- Jun	Jul- Dec		Jul- Dec	Jan- Jun	Jul- Dec	Jan- Jun	Jul- Dec	Jan- Evolution Jun
Belgium	114	1	2%	1%	2%	2%	1%	2%	0.8%	0.9%	1.0%	0.9%	6	Belgium	109	5	0%	7%	3%	2%	5%	1%	2.8%	3.0%	11.3%	4.6%
Bulgaria	6	0	18%	0%	11%	8%	29%	n.a.	n.a.	0.0%	0.0%	0.0%	6	Bulgaria	0	0	n.a.	n.a.	n.a.	n.a.	n.a.	n.a.	n.a.	n.a.	n.a.	n.a.
Croatia	78	1	n.a	. 2%	3%	0%	1%	2%	0.0%	0.0%	0.0%	1.3%	6	Croatia	47	1	n.a.	n.a.	9%	4%	0%	2%	0.0%	0.0%	0.0%	2.1%
Cyprus	6	0	n.a	. 23%	15%	19%	15%	4%	0.0%	0.0%	0.0%	0.0%	6	Cyprus	1	0	n.a.	n.a.	n.a.	n.a.	n.a.	n.a.	n.a.	n.a.	n.a.	n.a.
Denmark	94	3	58%	8%	9%	2%	3%	14%	3.3%	22.2%	0.0%	3.2%	6	Denmark	26	2	0%	10%	3%	13%	10%	9%	0.0%	0.0%	33.3%	7.7%
Estonia	83	1	13%	0%	1%	3%	0%	1%	0.0%	25.0%	0.0%	1.2%	6	Estonia	19	0	n.a.	n.a.	n.a.	n.a.	2%	2%	0.0%	0.0%	0.0%	0.0%
Finland	86	1	11%	6%	3%	6%	11%	5%	6.9%	0.0%	7.1%	1.2%	۰ 	Finland	18	3	0%	4%	5%	6%	6%	13%	0.0%	n.a.	n.a.	n.a
France	114	6	7%	10%	19%	3%	5%	7%	6.0%	4.5%	6.7%	5.3%	6 <u></u>	France	106	20	37%	24%	17%	15%	17%	12%	7.3%	6.3%	6.9%	18.9%
Germany	108	0	11%	4%	7%	2%	3%	3%	0.9%	3.7%	3.4%	0.0%	⁶	Germany	93	2	14%	4%	6%	6%	4%	5%	2.2%	0.0%	0.0%	2.2%
Greece	109	2	6%	1%	3%	3%	5%	3%	3.8%	6.8%	2.9%	1.8%	6	Greece	9	1	n.a.	n.a.	0%	0%	0%	0%	8.3%	0.0%	0.0%	11.1%
Iceland	1	1	n.a	. n.a.	n.a.	n.a.	n.a.	n.a.	n.a.	n.a.	n.a.	n.a	ı	Iceland	0	0	n.a.	n.a.	n.a.	n.a.	n.a.	n.a.	n.a.	0.0%	n.a.	n.a.
Ireland	96	9	42%	13%	3%	11%	6%	10%	7.2%	8.0%	17.6%	9.4%	⁶ I	Ireland	6	3		n.a.	n.a.	n.a.	n.a.	n.a.	n.a.	0.0%	100.0%	50.0%
Italy	113	8	5%	6%	10%	7%	4%	11%	4.4%	6.1%	8.4%	7.1%	⁶	Italy	105	10	14%	12%	8%	7%	8%	12%	2.8%	0.0%	9.1%	9.5%
Latvia	71	1	5%		6%	2%	1%	1%	0.0%	0.0%	6.7%	1.4%		Latvia	3	0	n.a.	n.a.	0%	0%	0%	6%	n.a.	n.a.	n.a.	n.a
Lithuania	56	1	0%		3%		2%	1%	0.0%	0.0%	14.3%	1.8%		Lithuania	15	0		n.a.	0%	0%	5%	0%	0.0%	25.0%	0.0%	0.0%
Malta	53	1	34%			8%	3%	1%	4.9%	6.5%	25.0%		6 	Malta	13	2			6%	6%	6%	0%	12.5%		100.0%	15.4%
Netherlands	113	2	6%		4%	2%	6%	1%	1.8%	3.5%	2.9%	1.8%		Netherlands	116	0		3%	2%	1%	1%	2%	2.6%	5.5%	1.0%	0.0%
Norway	80	6			5%	10%	2%	6%	8.9%	4.3%	8.7%	7.5%		Norway	12	3			6%	7%	0%	31%	n.a.	50.0%	0.0%	25.0%
Poland	101	1	14%				1%	2%	0.0%	0.0%	0.0%	1.0%	-	Poland	80	2			0%	0%	0%	1%	0.0%	0.0%	0.0%	2.5%
Portugal	108 9	5			n.a.		8%	n.a.	2.7%	2.6%	9.6%	4.6%		Portugal	107	10		n.a.	4%	1%	1%	3%	2.5%	1.9%	19.5%	9.3%
Romania	-	0			0%	0%	17%	n.a.	0.0%	12.5%	0.0%	0.0%		Romania	0	0		n.a.	n.a.	n.a.	n.a.	n.a.	n.a.	0.0%	n.a.	n.a.
Slovenia	125	0		. 2%	5%	0%	0%	0%	0.0%	2.9%	0.0%	0.0%		Slovenia	65	0		n.a.	3%	0%	1%	3%	0.0%	0.0%	0.0%	0.0%
Spain	135	31			32%	36%	32%	42%	22.3%		27.9%		⁶		115	25		30%	38%	38%	25%	36%	29.3%	32.7%	29.1%	21.7%
Sweden	86	10			19%		19%	35%	30.4%				⁶		25	4			13%	20%	3%	24%	20.0%		33.3%	16.0%
Total	1,899	91	15.3%	11.1%	10.3%	6.9%	7.3%	9.5%	6.5%	10.0%	8.7%	4.8%	6 Посторити	Total	1,090	93	15.4%	11.5%	9.1%	9.1%	7.2%	9.1%	8.2%	11.1%	12.3%	8.5%

Table 10 – Missing Hazmat EU Departure and non-EU Departure notifications by Member State and by reporting period²

Values not complying with the IFCD are highlighted in red

² Percentages are employed to allow MSs to verify their trends in a more user-friendly way. Percentages should be disregarded for those MSs with a low number of samples employed.

Member State	Hazmat Details	MRS Details	Security Details	Bunkers Details
Belgium	Available	Available	Available	-
Bulgaria	Available	-	Available	_ (1)
Croatia	Available	Available	Available	Available
Cyprus	Available	-	Available	_ (1)
Denmark	Available	Available	Available	-
Estonia	Available	Unavailable	Available	- (1)
Finland	Available	Available	Available	-
France	Available	Available	Available	
Germany	Available	-	Available	-
Greece	Available	-	Available	_ (1)
Iceland	Unavailable ⁽³⁾	Unavailable ⁽³⁾	Unavailable ⁽³⁾	Unavailable ⁽³⁾
Ireland	Unavailable	Available ⁽²⁾	Available	-
Italy	Available	Available	Available	Available
Latvia	Available	-	Available	_ (1)
Lithuania	Available	-	Available	Available
Malta	Available	-	Available	Available
Montenegro	-	-	-	-
Netherlands	Available	-	Available	-
Norway	Available	Available	Available	Available
Poland	Available	Available	Available	Available
Portugal	Unavailable	Unavailable	Not implemented	-
Romania	Available	-	Available	Available
Slovenia	Available	Available	Available	Available
Spain	Available	Available	Available	
Sweden	Available	-	Available	Available

(1) No data reported

(2) Data reported through the Web User Interface

(3) The issue with Iceland is being investigated by EMSA, as the request messages although generated by the Central SSN are not sent to the Icelandic National SSN.

Table 11 – Availability of the detailed part of the notifications (check done on 14 September 2021)

Member State	August	2021												
	Port Plus Notifications	Port Plus Rejected	July 2016	January 2017	July 2017	January 2018	August 2018	January 2019	July 2019	January 2020	August 2020	January 2021	August 2021	Evolution
Belgium	29,463	2	0.42%	0.01%	0.01%	0.00%	0.00%	0.00%	0.00%	0.03%	0.08%	0.00%	0.01%	
Bulgaria	2,034	1	0.14%	0.00%	0.59%	0.17%	0.10%	0.00%	0.28%	0.24%	0.00%	0.20%	0.05%	
Croatia	5,865	6	0.07%	0.00%	0.02%	0.08%	0.90%	0.00%	0.28%	0.00%	0.00%	0.00%	0.10%	
Cyprus	3,324	-	1.60%	1.09%	0.00%	0.34%	0.16%	0.08%	0.00%	4.84%	0.95%	0.17%	0.00%	
Denmark	10,492	49	15.04%	6.61%	1.10%	0.38%	0.42%	0.60%	0.74%	1.02%	0.57%	0.58%	0.47%	-
Estonia	6,267	3	0.03%	19.03%	0.04%	0.11%	0.08%	0.02%	0.04%	1.91%	0.06%	0.08%	0.05%	
Finland	17,876	47	2.86%	1.78%	0.50%	1.32%	0.54%	0.77%	0.73%	0.60%	3.60%	0.41%	0.26%	
France	38,279	5	0.15%	0.16%	0.33%	0.16%	0.12%	0.03%	0.01%	0.05%	0.64%	0.01%	0.01%	
Germany	26,216	120	2.15%	1.88%	1.18%	1.13%	0.63%	0.41%	0.44%	0.39%	0.43%	0.55%	0.46%	
Greece	87,233	143	0.05%	0.75%	0.48%	0.56%	0.51%	0.59%	0.41%	9.52%	0.76%	0.55%	0.16%	
lceland	1,441	-	0.00%	0.00%	0.06%	0.00%	0.00%	0.00%	0.00%	0.00%	0.00%	0.00%	0.00%	
Ireland	6,443	24	0.70%	0.68%	0.21%	0.64%	0.40%	0.68%	0.35%	0.84%	52.72%	0.70%	0.37%	
Italy	48,418	4	0.02%	0.05%	0.03%	0.01%	0.05%	0.02%	0.01%	0.00%	0.06%	0.03%	0.01%	
Latvia	3,813	8	0.35%	0.90%	0.49%	0.37%	0.45%	0.35%	0.33%	0.68%	0.56%	0.29%	0.21%	
Lithuania	4,970	1	0.00%	0.06%	0.22%	0.05%	0.07%	0.00%	0.04%	0.02%	0.00%	0.00%	0.02%	
Malta	7,872	3	0.68%	12.82%	1.75%	0.99%	1.67%	0.94%	0.54%	0.09%	0.40%	17.20%	0.04%	
Montenegro	212	1					1.75%	0.90%	5.14%	2.54%	2.38%	0.00%	0.47%	
Netherlands	68,300	72	0.70%	8.30%	9.94%	1.41%	0.19%	0.17%	8.91%	0.53%	3.25%	0.81%	0.11%	
Norway	75,501	1	0.39%	0.03%	0.02%	0.00%	0.03%	0.02%	0.00%	0.06%	0.02%	0.00%	0.00%	
Poland	17,321	2	0.01%	0.04%	0.16%	0.03%	0.18%	0.00%	0.00%	0.00%	0.00%	0.01%	0.01%	
Portugal	7,353	59	2.41%	-	0.93%	1.49%	0.58%	0.33%	9.67%	1.32%	3.21%	1.08%	0.80%	
Romania	3,315	-	1.00%	0.07%	0.00%	0.21%	5.02%	0.22%	0.41%	0.89%	0.00%	0.07%	0.00%	
Slovenia	1,069	-	1.56%	1.58%	0.81%	0.21%	0.08%	0.00%	0.00%	0.00%	0.00%	0.00%	0.00%	
Spain	117,495	1,241	0.67%	1.00%	0.86%	1.05%	0.47%	0.68%	0.46%	0.93%	0.48%	1.25%	1.06%	
Sweden	37,436	-	0.62%	0.92%	0.10%	0.08%	0.03%	0.04%	0.01%	0.10%	1.70%	0.04%	0.00%	
Total	628,008	1,792	0.90%	1.91%	1.40%	0.60%	0.29%	0.27%	1.42%	0.42%	1.25%	0.66%	0.29%	

Table 12 – PortPlus notification rejections and evolution (reporting period: August 2021)

Values not complying with the IFCD are highlighted in red (rejected notifications should be less than 0.1%, as indicated in Section 4.5 of the IFCD)

Rule	Status message describing the reason for rejection (if more than one reason is quoted, all of them apply for the specific notification)	Rejections	Expected actions
Group ?	: the "Time" logic is not respected (relations between ETAs and ETDs, etc.)		
R01	A Port Plus notification must have ETAtoNextPort subsequent to the ETDFromPortOfCall.ETAtoNextPort greater than ETDFromPortOfCall.	596	To be corrected by MSs
R02	A Port Plus notification must have ETAtoNextPort subsequent to the ATDFromPortOfCall: ETAtoNextPort greater than ATDPortOfCall	-	To be corrected by MSs
R03	A Port Plus notification must have ETAToPortOfCall prior to the ETDFromPortOfCall: ETAToPortOfCall less than ETDFromPortOfCall.	12	To be corrected by MSs
R04	A Port Plus notification must have ATAToPortOfCall prior to the actual departure time from port of call: ATAPortOfCall less than ATDPortOfCall.	40	To be corrected by MSs
R05	A new Port Plus notification having ATAToPortOfCall 1 year prior to the time received could not be accepted.	-	To be corrected by MSs
R06	An update Port Plus notification having ATAToPortOfCall 1 year prior to the time received which is different from ATAToPortOfCall recorded in the corresponding voyage could not be accepted.	9	To be corrected by MSs and in the Central SSN
Group	2: missing "mandatory" information		
R07	A Port Plus notification must have ETDFromPortOfCall unless PortOfCall = "ZZCAN" or ATDFromPortOfCall is provided.	1	To be corrected by MSs and in the Central SSN
R08	A Port Plus notification must have EtaToPortOfCall unless PortOfCall = "ZZCAN" or ATAToPortOfCall is provided.	2	To be corrected by MSs
R09	A Port Plus notification with hazmat EUDeparture or bunkers towards NextPort must have a NextPort.	-	To be corrected by MSs
R10	A Port Plus notification with hazmat EUDeparture or bunkers towards NextPort must have ETAToNextPort.	-	To be corrected by MSs
R11	A Port Plus notification having PortOfCall = 'ZZCAN' can only be accepted if no ATAToPortOfCall/ ATDFromPortOfCall has been provided up to now.	14	To be corrected by MSs
R12	A Port Plus notification including the PreArrival3DaysNotificationDetails element must have at least one of its attributes.	-	To be corrected by MSs
R13	A Port Plus notification including the HazmatNotificationInfoNonEUDepartures must have quoted the POBVoyageTowardsPortOfCall.	-	To be corrected by MSs
R14	ATAToPortOfCall should be provided when ATDFromPortOfCall is reported.	115	To be corrected by MSs
R15	A Port Plus notification including the HazmatNotificationInfoEUDepartures element must have quoted the POBVoyageTowardsNextPort.	_	To be corrected by MSs
R16	Arrival Notification Details once provided should be repeated in all update messages.	54	To be corrected by MSs
R17	Departure Notification Details once provided should be repeated in all update messages.		To be corrected by MSs

Table 13 – Number of rejections by cause and expected actions from Member States (reporting period: August 2021)

Rule	Status message describing the reason for rejection (if more than one reason is quoted, all of them apply for the specific notification)	Rejections	Expected actions
Group 3	: invalid values or references (IMO, MMSIs, LOCODES, ShipCallIds, etc.)		
R18	The message identified by MSRefld [] has already been registered in SSN (Sent by [])	60	To be corrected by MSs and in the Central SSN
R19	[]: A port plus notification with the specified shipCallId [] has already been registered in SSN by []	4	To be corrected by MSs and in the Central SSN
R20	LastPort Locode [] is not technically correct. PortOfCall Locode [] is not technically correct. NextPort Locode [] is not technically correct. Contact Location Locode [] is not technically correct.	44	To be corrected by MSs
R21	PortOfCall Locode [] is not permitted. Verify your access rights as Portplus Notifier.	-	To be corrected by MSs
R22	The IMO number [] is not valid	591	To be corrected by MSs
R23	The Port Plus notification having PortOfCall = 'ZZCAN' and shipCalld [] is invalid because no voyage was found with the specified shipCalld.	4	To be corrected by MSs
R24	PobVoyageTowardsPortOfCall has an invalid value	-	To be corrected by MSs
R25	A Port Plus notification having PortOfCall equal to 'ZZCAN' must have UpdateStatus='U'.	6	To be corrected by MSs
R26	The UpdateNotifications information is not compatible with the updateStatus [U].	19	To be corrected by MSs
R27	Incorrect MMSI number - MID [] does not identify any Flag according to the ITU list of MIDs.	33	To be corrected by MSs
R28	Invalid message. A port plus notification with the specified shipCallId [] has already been registered with different Vessel [] - [].	-	To be corrected by MSs
R29	At least one contact detail must be provided (Phone, Fax or Email)	6	To be corrected by MSs
R30	The notification must have quoted at least one of IMO or MMSI numbers	-	To be corrected by MSs
R31	The phone number must contain digits only. The fax number must contain digits only	-	To be corrected by MSs
R32	The email [] is invalid	-	To be corrected by MSs
R33	Test vessel only allows IMO 9999999 and MMSI 999999999	-	To be corrected by MSs
R34	The first name is invalid	_	To be corrected by MSs
R35	The notification must have quoted at least one of CompanyName or IMOCompanyNr	2	To be corrected by MSs
R36	A phone number must be defined		To be corrected by MSs

Table 13 – Number of rejections by cause and expected actions from Member States (reporting period: August 2021) (cont.)

			Current repo	orting period - A	August 2021			Previous reporting periods ATA & ATD missing [%]								
Member State	Shipcalls under PSC	Existing ATA & ATD	Existing ATA (missing ATD)	Missing ATA& ATD	ATA & ATD provided [%]	Only ATD missing [%]	ATA & ATD missing [%]	January 2021	August 2020	January 2020	July 2019	January 2019	- August 2018	January 2018	July 2017	January 2017
Belgium	1,838	1,829	8	1		0.4%	0.1%	0.0%	0.0%	0.0%	0.0%	0.0%	0.0%	0.0%	0.0%	0.0%
Bulgaria	259	250	8	1	96.5%	3.1%	0.4%		0.0%	0.0%	0.3%	0.0%	0.0%	0.0%	0.0%	0.0%
Croatia	276	275	1	-	99.6%	0.4%	0.0%	0.0%	0.0%	0.5%	0.0%	0.0%	0.0%	0.0%	0.0%	0.0%
Cyprus	184	184	-	-	100.0%	0.0%	0.0%	0.0%	0.0%	0.0%	1.0%	0.0%	0.0%	0.0%	0.0%	0.0%
Denmark	1,824	1,773	43	8	97.2%	2.4%	0.4%	0.1%	0.5%	0.3%	0.4%	0.2%	0.0%	0.3%	1.2%	0.7%
Estonia	594	594	-	-	100.0%	0.0%	0.0%	0.0%	0.0%	0.2%	0.3%	0.5%	0.0%	0.5%	0.3%	0.5%
Finland	1,565	1,546	17	2	98.8%	1.1%	0.1%	0.8%	1.2%	2.0%	2.7%	3.8%	2.0%	9.9%	3.1%	5.4%
France	2,576	2,548	21	7	98.9%	0.8%	0.3%	0.1%	0.3%	0.0%	0.4%	0.0%	0.0%	0.1%	0.6%	0.5%
Germany	3,610	3,486	38	86	96.6%	1.1%	2.4%	2.0%	2.8%	0.7%	2.7%	2.6%	3.0%	4.4%	7.9%	5.8%
Greece	3,652	3,627	19	6	99.3%	0.5%	0.2%	0.1%	0.2%	2.3%	1.6%	2.0%	2.0%	2.4%	2.8%	0.9%
Iceland	441	423	1	17	95.9%	0.2%	3.9%	2.8%	2.5%	8.1%	3.8%	3.0%	3.0%	5.1%	7.5%	8.8%
Ireland	1,145	1,127	14	4	98.4%	1.2%	0.3%	1.9%	6.1%	0.6%	0.4%	0.0%	0.0%	0.2%	0.1%	0.0%
Italy	2,555	2,517	20	18	98.5%	0.8%	0.7%	0.0%	1.7%	0.5%	0.7%	0.2%	1.0%	0.2%	1.4%	0.3%
Latvia	499	493	6	-	98.8%	1.2%	0.0%	0.2%	0.0%	0.0%	0.0%	0.2%	0.0%	0.0%	0.2%	0.0%
Lithuania	354	351	3	-	99.2%	0.8%	0.0%	0.0%	0.0%	0.3%	0.6%	0.0%	0.0%	0.0%	0.0%	0.0%
Malta	248	248	-	-	100.0%	0.0%	0.0%	2.1%	0.0%	0.0%	0.0%	0.0%	0.0%	0.0%	6.0%	5.8%
Montenegro	74	71	2	1	95.9%	2.7%	1.4%	0.0%	0.0%	2.6%	4.5%	0.0%	8.0%			
Netherlands	2,703	2,658	36	9	98.3%	1.3%	0.3%	0.3%	0.1%	0.8%	0.8%	0.6%	0.0%	0.3%	0.6%	1.1%
Norway	3,300	3,094	105	101	93.8%	3.2%	3.1%	2.4%	3.4%	4.9%	5.0%	8.3%	8.0%	8.0%	9.0%	8.6%
Poland	1,327	1,322	5	-	99.6%	0.4%	0.0%	0.0%	0.0%	0.0%	0.0%	0.0%	0.0%	0.0%	0.1%	0.0%
Portugal	530	485	13	32	91.5%	2.5%	6.0%	2.4%	9.2%	6.6%	53.6%	2.1%	7.0%	1.2%	5.7%	-
Romania	361	356	2	3	98.6%	0.6%	0.8%	0.0%	0.0%	0.0%	0.9%	0.0%	3.0%	0.4%	0.5%	0.7%
Slovenia	127	126	1	-	99.2%	0.8%	0.0%	0.0%	0.0%	0.0%	0.0%	0.0%	0.0%	0.0%	0.9%	1.2%
Spain	10,887	10,485	59	343	96.3%	0.5%	3.2%	1.0%	1.7%	0.9%	1.8%	18.9%	3.0%	1.5%	8.7%	0.5%
Sweden	2,775	2,745	22	8	98.9%	0.8%	0.3%	0.2%	2.1%	2.6%	0.7%	1.1%	1.0%	2.2%	1.5%	1.8%
Total	43,704	42,613	444	647	97.5%	1.0%	1.5%	0.8%	1.5%	1.3%	3.1%	6.0%	2.3%	2.0%	3.5%	2.0%
TOTAL January2021	35,712	35,049	377	286	98.1%	1.1%	0.8%									
TOTAL August2020	45,169	43,503	967	699	96.3%	2.1%	1.5%									
TOTAL January2020	48,429	47,349	427	653	97.8%	0.9%	1.3%									
TOTAL July2019	60,579	57,773	907	1,899	95.4%	1.5%	3.1%									
TOTAL January2019	49,443	45,843	613	2,987	92.7%	1.2%	6.0%									
TOTAL August2018	50,525	48,587	780	1,158	96.2%	1.5%	2.3%									
TOTAL January2018	39,162	37,890	480	792	96.8%	1.2%	2.0%									
TOTAL July2017	50,666	47,130	1,781	1,755	93.0%	3.5%	3.5%									
TOTAL January2017	43,269	41,429	963	877	95.7%	2.2%	2.0%									

Annex IV: SSN – THETIS interface

Table 14 – Availability of ATA and ATD information in SSN for vessels falling within the scope of Directives 2009/16/EC and 1999/35/EC³ (reporting period: August 2021)

³ ATA is a key element of THETIS and ship calls missing this attribute are discarded (i.e. updates of new calls including ATD without ATA).

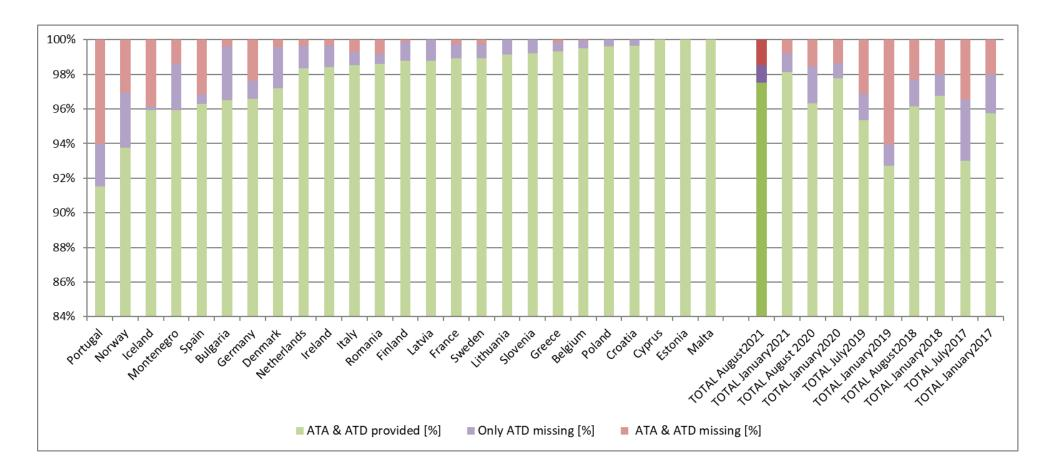


Figure 4 – Availability of ATA and ATD information in SSN for vessels falling within the scope of Directives 2009/16/EC and 1999/35/EC

(corresponding to Table 15) (reporting period: August 2021)

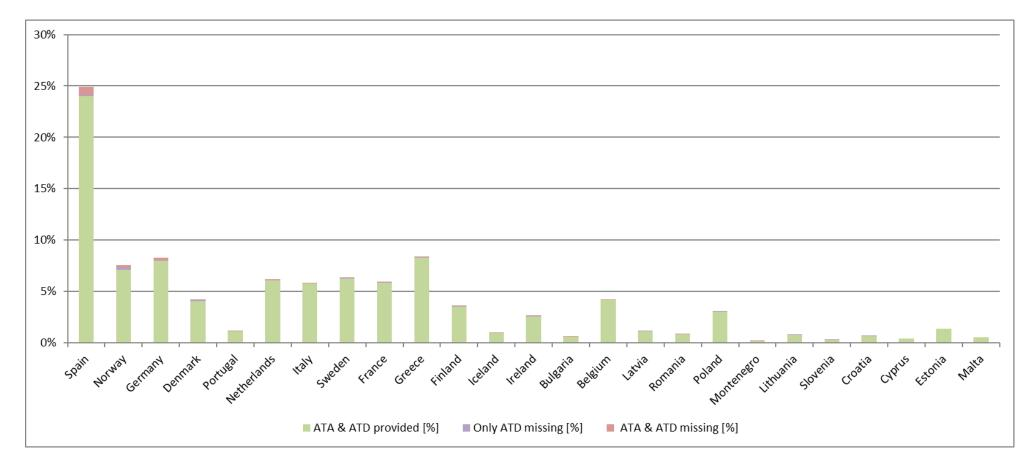


Figure 5 – Availability of ATA and ATD information in SSN for vessels falling within the scope of Directives 2009/16/EC and 1999/35/EC

(corresponding to Table 15) – figures represent the percentage of overall EU ship calls (reporting period: August 2021)

Member State	A	CTUAL TIME OF A		D	ACTUAL TIME OF DEPARTURE PROVIDED				
	More than 3h in advance	Within 3 hours period	Between 3 and 72 hours after	More than 72 hours after	More than 3h in advance	Within 3 hours period	Between 3 and 72 hours after	More than 72 hours after	
Belgium	0.0%	98.5%	1.5%	0.0%	0.0%	99.3%	0.7%	0.0%	
Bulgaria	0.0%	95.2%	4.2%	0.6%	0.0%	91.7%	8.3%	0.0%	
Croatia	0.0%	31.7%	63.7%	4.5%	0.0%	74.6%	22.9%	2.5%	
Cyprus	1.3%	94.0%	4.7%	0.0%	0.0%	90.6%	9.4%	0.0%	
Denmark	0.2%	71.1%	26.7%	2.1%	0.0%	74.0%	24.1%	1.8%	
Estonia	0.0%	94.0%	6.0%	0.0%	0.0%	94.6%	5.1%	0.3%	
Finland	0.0%	89.1%	10.6%	0.3%	0.0%	88.3%	11.5%	0.2%	
France	0.0%	96.4%	3.4%	0.1%	0.0%	90.9%	8.2%	0.9%	
Germany	0.0%	86.0%	13.0%	1.0%	0.0%	89.8%	9.7%	0.5%	
Greece	0.0%	86.4%	13.1%	0.6%	0.0%	90.6%	9.0%	0.4%	
Iceland	0.0%	99.1%	0.9%	0.0%	0.0%	100.0%	0.0%	0.0%	
Ireland	17.0%	78.9%	3.0%	1.1%	0.4%	95.5%	2.6%	1.5%	
Italy	0.0%	92.4%	7.0%	0.6%	0.1%	89.5%	9.3%	1.0%	
Latvia	0.0%	98.7%	1.3%	0.0%	0.0%	98.3%	1.7%	0.0%	
Lithuania	0.0%	99.8%	0.2%	0.0%	0.0%	99.8%	0.2%	0.0%	
Malta	0.0%	98.2%	1.5%	0.4%	0.0%	98.7%	1.3%	0.0%	
Montenegro	0.0%	29.4%	66.2%	4.4%	0.0%	8.8%	88.2%	2.9%	
Netherlands	0.0%	96.7%	2.4%	0.9%	0.0%	97.7%	1.3%	1.0%	
Norway	0.0%	94.9%	4.8%	0.2%	0.0%	95.2%	4.7%	0.1%	
Poland	0.0%	96.9%		0.2%	0.0%		1.7%	0.3%	
Portugal	0.0%	87.8%	11.3%	0.9%	0.0%	82.7%	14.9%	2.4%	
Romania	0.0%	99.3%	0.7%	0.0%	0.0%	97.5%	2.5%	0.0%	
Slovenia	0.0%	99.3%	0.7%	0.0%	0.0%	96.3%	3.7%	0.0%	
Spain	0.0%	88.2%	10.1%	1.8%	0.0%	86.9%	11.2%	1.8%	
Sweden	0.0%	91.1%	7.5%	1.4%	0.0%	89.9%	8.2%	1.9%	
Total	0.25%	87.8%	11.0%	1.0%	0.02%	89.9%	9.1%	1.0%	

Table 15 – Timeliness of ATA and ATD reporting (reporting period: August 2021)